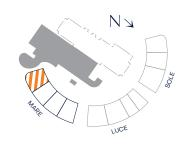
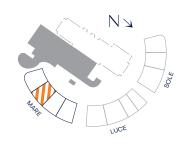
INTERIOR	3,798 SQ. FT.	352.85 SQ. MTS.
EXTERIOR	1,531 SQ. FT.	142.23 SQ. MTS.
TOTAL	5.329 SQ. FT.	495.08 SQ. MTS.







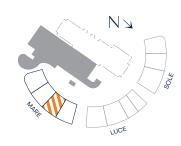
INTERIOR	3,613 SQ. FT.	335.66 SQ. MTS.
EXTERIOR	1,456 SQ. FT.	135.27 SQ. MTS.
TOTAL	5,069 SQ. FT.	470.93 SQ. MTS.







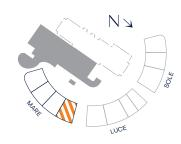
INTERIOR	3,613 SQ. FT.	335.66 SQ. MTS.
EXTERIOR	1,456 SQ. FT.	135.27 SQ. MTS.
TOTAL	5,069 SQ. FT.	470.93 SQ. MTS.







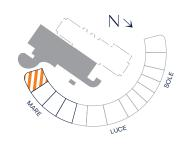
INTERIOR	3,610 SQ. FT.	335.38 SQ. MTS.
EXTERIOR	1,467 SQ. FT.	136.29 SQ. MTS.
TOTAL	5,077 SQ. FT.	471.67 SQ. MTS.







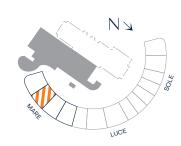
INTERIOR	3,798 SQ. FT.	352.85 SQ. MTS.
EXTERIOR	1,119 SQ. FT.	103.96 SQ. MTS.
TOTAL	4,917 SQ. FT.	456.80 SQ. MTS.







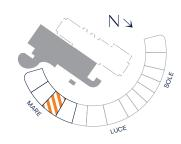
INTERIOR	3,613 SQ. FT.	335.66 SQ. MTS.
EXTERIOR	1,070 SQ. FT.	99.41 SQ. MTS.
TOTAL	4,683 SQ. FT.	435.06 SQ. MTS.







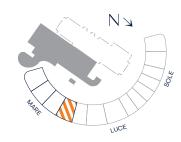
INTERIOR	3,613 SQ. FT.	335.66 SQ. MTS.
EXTERIOR	1,070 SQ. FT.	99.41 SQ. MTS.
TOTAL	4,683 SQ. FT.	435.06 SQ. MTS.







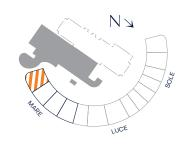
INTERIOR	3,613 SQ. FT.	335.66 SQ. MTS.
EXTERIOR	1,070 SQ. FT.	99.41 SQ. MTS.
TOTAL	4,683 SQ. FT.	435.06 SQ. MTS.







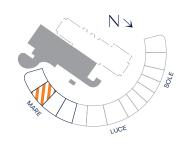
INTERIOR	3,904 SQ. FT.	362.69 SQ. MTS.
EXTERIOR	1,124 SQ. FT.	104.42 SQ. MTS.
TOTAL	5,028 SQ. FT.	467.12 SQ. MTS.







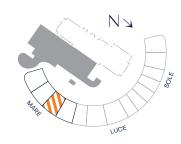
INTERIOR	3,713 SQ. FT.	344.95 SQ. MTS.
EXTERIOR	1,075 SQ. FT.	99.87 SQ. MTS.
TOTAL	4,788 SQ. FT.	444.82 SQ. MTS.







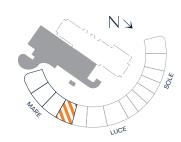
INTERIOR	3,713 SQ. FT.	344.95 SQ. MTS.
EXTERIOR	1,075 SQ. FT.	99.87 SQ. MTS.
TOTAL	4.788 SQ. FT.	444.82 SQ. MTS.







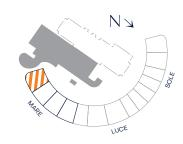
INTERIOR	3,713 SQ. FT.	344.95 SQ. MTS.
EXTERIOR	1,075 SQ. FT.	99.87 SQ. MTS.
TOTAL	4.788 SQ. FT.	444.82 SQ. MTS.








INTERIOR	4,082 SQ. FT.	379.23 SQ. MTS.
EXTERIOR	1,131 SQ. FT.	105.07 SQ. MTS.
TOTAL	5,213 SQ. FT.	484.30 SQ. MTS.







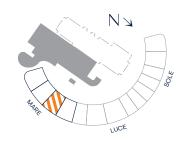
INTERIOR	3,882 SQ. FT.	360.65 SQ. MTS.
EXTERIOR	1,083 SQ. FT.	100.61 SQ. MTS.
TOTAL	4,965 SQ. FT.	461.26 SQ. MTS.







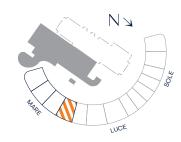
INTERIOR	3,882 SQ. FT.	360.65 SQ. MTS.
EXTERIOR	1,083 SQ. FT.	100.61 SQ. MTS.
TOTAL	4.965 SQ. FT.	461.26 SQ. MTS.







INTERIOR	3,882 SQ. FT.	360.65 SQ. MTS.
EXTERIOR	1,083 SQ. FT.	100.61 SQ. MTS.
TOTAL	4.965 SQ. FT.	461,26 SQ. MTS.

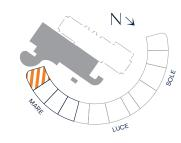






4 BEDROOMS | 5.5 BATHROOMS

INTERIOR	4,238 SQ. FT.	393.72 SQ. MTS.
EXTERIOR	1,138 SQ. FT.	105.72 SQ. MTS.
TOTAL	5,376 SQ. FT.	499.45 SQ. MTS.









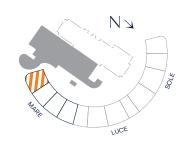
LEVEL 1



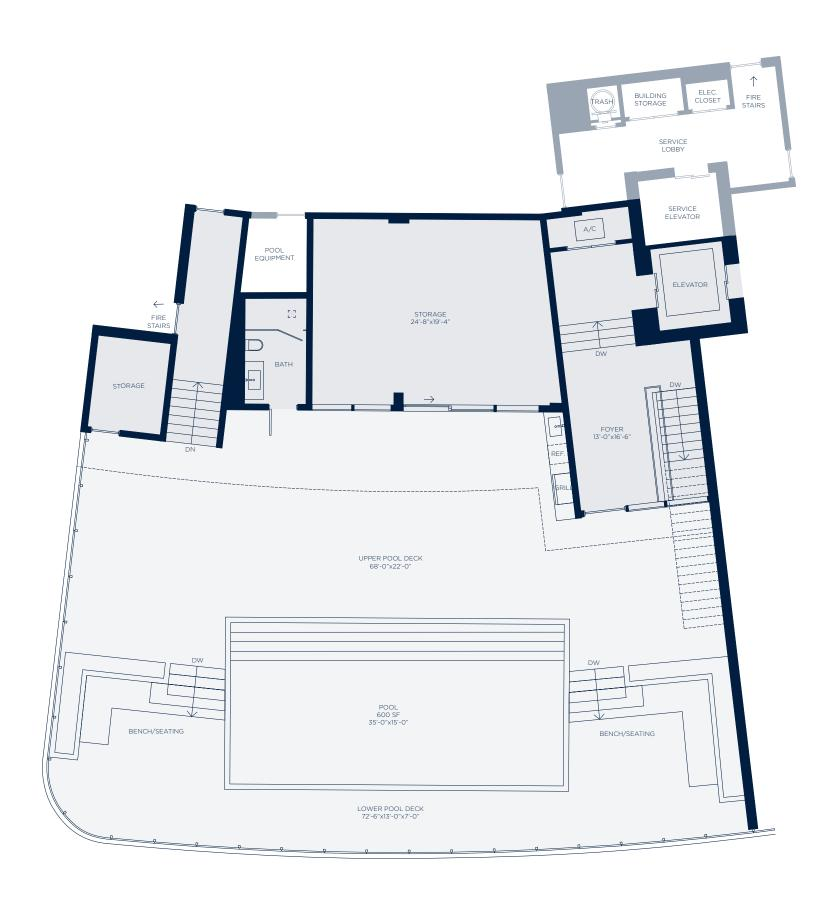
ROOFTOP TERRACE

4 BEDROOMS | 5.5 BATHROOMS

INTERIOR	1,022 SQ. FT.	94.95 SQ. MTS.
EXTERIOR	3,285 SQ. FT.	305.19 SQ. MTS.
TOTAL	4,307 SQ. FT.	400.13 SQ. MTS.







ROOFTOP TERRACE



LEVEL 1

4 BEDROOMS | 5.5 BATHROOMS

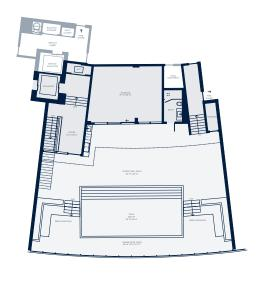
INTERIOR	4,029 SQ. FT.	374.31 SQ. MTS.
EXTERIOR	1,090 SQ. FT.	101.26 SQ. MTS.
TOTAL	5.119 SQ. FT.	475.57 SQ. MTS.







LEVEL 1



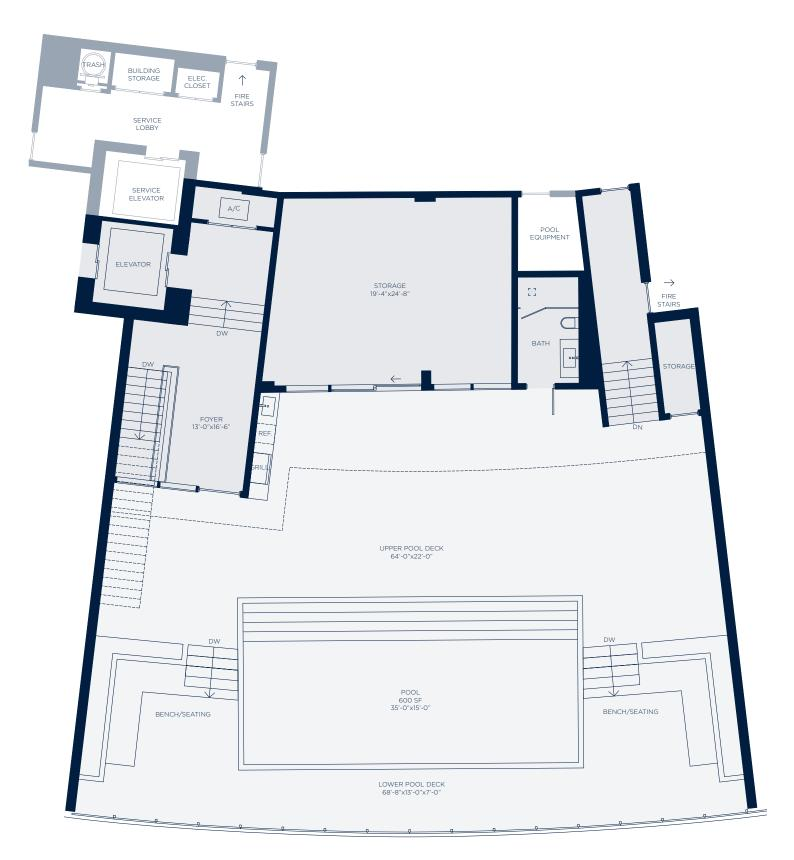
ROOFTOP TERRACE

4 BEDROOMS | 5.5 BATHROOMS

INTERIOR	1,022 SQ. FT.	94.95 SQ. MTS.
EXTERIOR	3,089 SQ. FT.	286.98 SQ. MTS.
TOTAL	4,111 SQ. FT.	381.92 SQ. MTS.







ROOFTOP TERRACE



LEVEL 1

4 BEDROOMS | 5.5 BATHROOMS

INTERIOR	4,029 SQ. FT.	374.31 SQ. MTS.
EXTERIOR	1,090 SQ. FT.	101.26 SQ. MTS.
TOTAL	5,119 SQ. FT.	475.57 SQ. MTS.









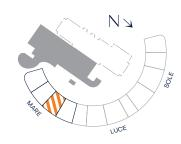
LEVEL 1



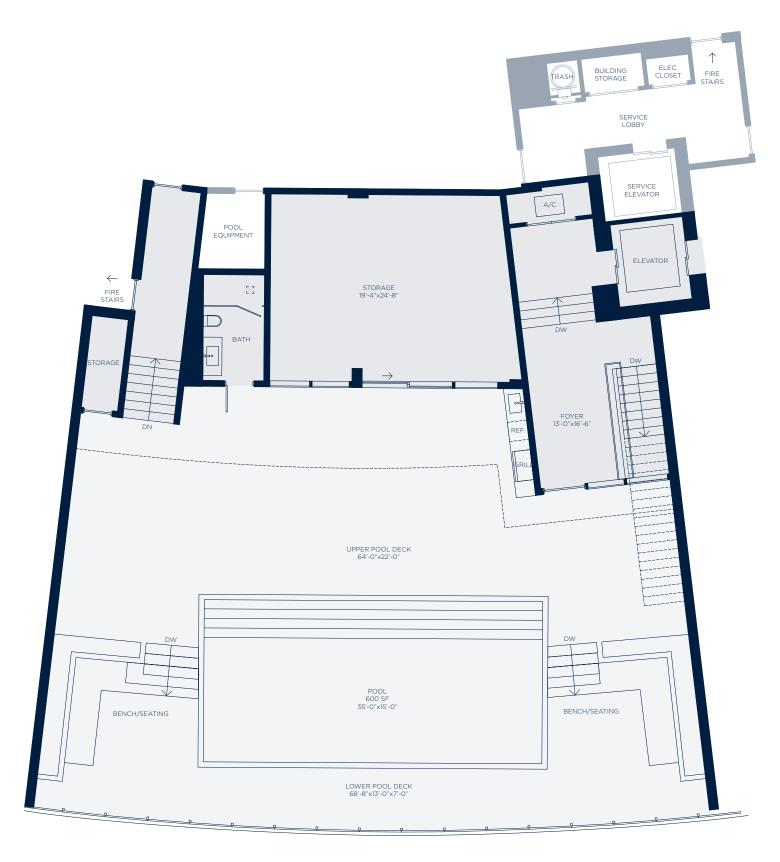
ROOFTOP TERRACE

4 BEDROOMS | 5.5 BATHROOMS

INTERIOR	1,022 SQ. FT.	94.95 SQ. MTS.
EXTERIOR	3,089 SQ. FT.	286.98 SQ. MTS.
TOTAL	4,111 SQ. FT.	381.92 SQ. MTS.







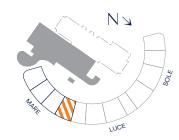
ROOFTOP TERRACE



LEVEL 1

4 BEDROOMS | 5.5 BATHROOMS

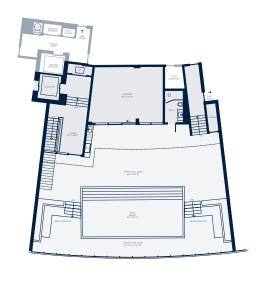
INTERIOR	4,029 SQ. FT.	374.31 SQ. MTS.
EXTERIOR	1,090 SQ. FT.	101.26 SQ. MTS.
TOTAL	5.119 SQ. FT.	475.57 SQ. MTS.







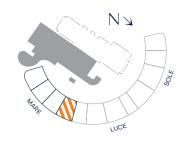
LEVEL 1



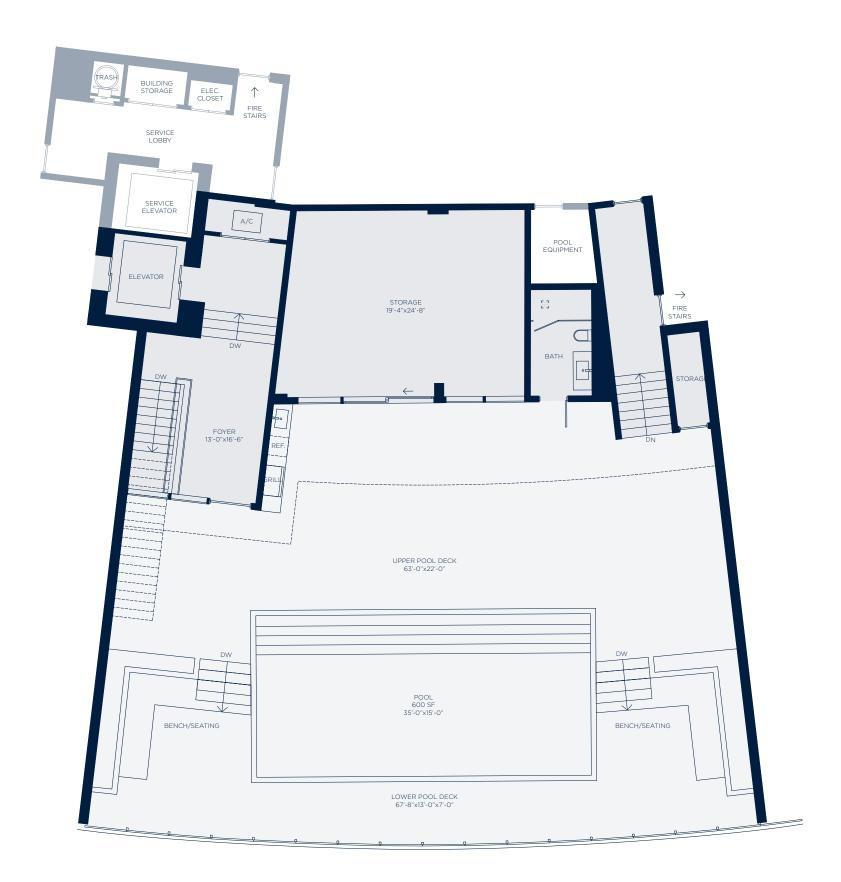
ROOFTOP TERRACE

4 BEDROOMS | 5.5 BATHROOMS

INTERIOR	1,022 SQ. FT.	94.95 SQ. MTS.
EXTERIOR	3,089 SQ. FT.	286.98 SQ. MTS.
TOTAL	4,111 SQ. FT.	381.92 SQ. MTS.





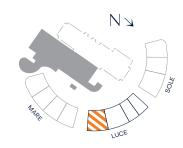


ROOFTOP TERRACE



LEVEL 1

INTERIOR	4,589 SQ. FT.	426.33 SQ. MTS.
EXTERIOR	1,964 SQ. FT.	182.46 SQ. MTS.
TOTAL	6,553 SQ. FT.	608.79 SQ. MTS.

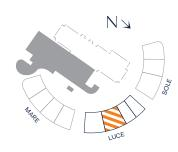






4 BEDROOMS + DEN | 4.5 BATHROOMS

INTERIOR	4,714 SQ. FT.	437.94 SQ. MTS.
EXTERIOR	1,881 SQ. FT.	174.75 SQ. MTS.
TOTAL	6,595 SQ. FT.	612.70 SQ. MTS.

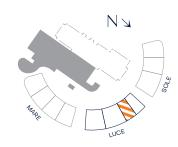






LUCF 204

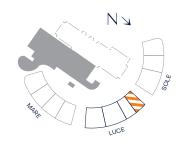
INTERIOR	2,433 SQ. FT.	226.03 SQ. MTS.
EXTERIOR	1,011 SQ. FT.	93.92 SQ. MTS.
TOTAL	3,444 SQ. FT.	319.96 SQ. MTS.







INTERIOR	2,608 SQ. FT.	242.29 SQ. MTS.
EXTERIOR	1,094 SQ. FT.	101.64 SQ. MTS.
TOTAL	3,702 SQ. FT.	343.93 SQ. MTS.



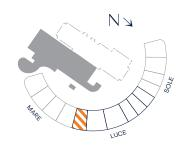




LUCF 301

3 BEDROOMS + DEN | 3.5 BATHROOMS

INTERIOR	3,018 SQ. FT.	280.38 SQ. MTS.
EXTERIOR	910 SQ. FT.	84.54 SQ. MTS.
TOTAL	3.928 SQ. FT.	364.92 SQ. MTS.

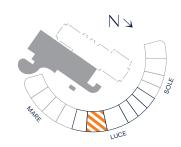






4 BEDROOMS + DEN | 4.5 BATHROOMS

INTERIOR	4,714 SQ. FT.	437.94 SQ. MTS.
EXTERIOR	1,388 SQ. FT.	128.95 SQ. MTS.
TOTAL	6,102 SQ. FT.	566.89 SQ. MTS.

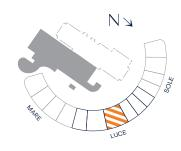






4 BEDROOMS + DEN | 4.5 BATHROOMS

INTERIOR	4,714 SQ. FT.	437.94 SQ. MTS.
EXTERIOR	1,388 SQ. FT.	128.95 SQ. MTS.
TOTAL	6,102 SQ. FT.	566.89 SQ. MTS.

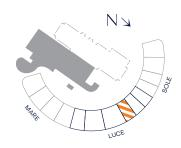






LUCF 304

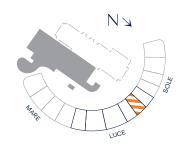
INTERIOR	2,433 SQ. FT.	226.03 SQ. MTS.
EXTERIOR	740 SQ. FT.	68.75 SQ. MTS.
TOTAL	3,173 SQ. FT.	294.78 SQ. MTS.







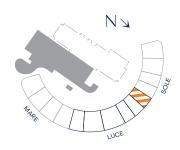
INTERIOR	2,433 SQ. FT.	226.03 SQ. MTS.
EXTERIOR	740 SQ. FT.	68.75 SQ. MTS.
TOTAL	3,173 SQ. FT.	294.78 SQ. MTS.







INTERIOR	2,433 SQ. FT.	226.03 SQ. MTS.
EXTERIOR	740 SQ. FT.	68.75 SQ. MTS.
TOTAL	3,173 SQ. FT.	294.78 SQ. MTS.



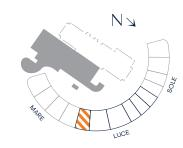




3 BEDROOMS + DEN

| 3.5 BATHROOMS

INTERIOR	3,103 SQ. FT.	288.28 SQ. MTS.
EXTERIOR	914 SQ. FT.	84.91 SQ. MTS.
TOTAL	4.017 SQ. FT.	373.19 SQ. MTS.







4 BEDROOMS + DEN | 4.5 BATHROOMS

INTERIOR	4,842 SQ. FT.	449.84 SQ. MTS.
EXTERIOR	1,394 SQ. FT.	129.51 SQ. MTS.
TOTAL	6.236 SQ. FT.	579.34 SQ. MTS.

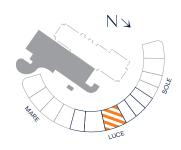






4 BEDROOMS + DEN | 4.5 BATHROOMS


INTERIOR	4,842 SQ. FT.	449.84 SQ. MTS.
EXTERIOR	1,394 SQ. FT.	129.51 SQ. MTS.
TOTAL	6.236 SQ. FT.	579.34 SQ. MTS.







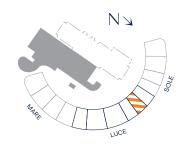
INTERIOR	2,503 SQ. FT.	232.54 SQ. MTS.
EXTERIOR	743 SQ. FT.	69.03 SQ. MTS.
TOTAL	3,246 SQ. FT.	301.56 SQ. MTS.







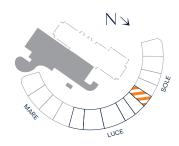
INTERIOR	2,503 SQ. FT.	232.54 SQ. MTS.
EXTERIOR	743 SQ. FT.	69.03 SQ. MTS.
TOTAL	3.246 SQ. FT.	301.56 SQ. MTS.







INTERIOR	2,503 SQ. FT.	232.54 SQ. MTS.
EXTERIOR	743 SQ. FT.	69.03 SQ. MTS.
TOTAL	3.246 SQ. FT.	301.56 SQ. MTS.





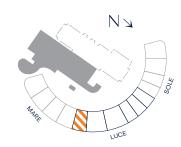


3 BEDROOMS + DEN | 3.5 BATHROOMS

 INTERIOR
 3,246 SQ. FT.
 301.56 SQ. MTS.

 EXTERIOR
 921 SQ. FT.
 85.56 SQ. MTS.

 TOTAL
 4,167 SQ. FT.
 387.13 SQ. MTS.

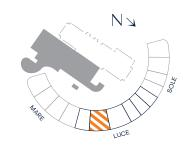






4 BEDROOMS + DEN | 4.5 BATHROOMS

INTERIOR	5,056 SQ. FT.	469.72 SQ. MTS.
EXTERIOR	1,404 SQ. FT.	130.44 SQ. MTS.
TOTAL	6.460 SQ. FT.	600.15 SQ. MTS.

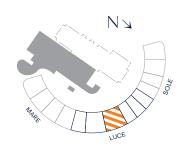






4 BEDROOMS + DEN | 4.5 BATHROOMS

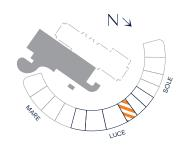
INTERIOR	5,056 SQ. FT.	469.72 SQ. MTS.
EXTERIOR	1,404 SQ. FT.	130.44 SQ. MTS.
TOTAL	6,460 SQ. FT.	600.15 SQ. MTS.







INTERIOR	2,622 SQ. FT.	243.59 SQ. MTS.
EXTERIOR	748 SQ. FT.	69.49 SQ. MTS.
TOTAL	3.370 SQ. FT.	313.08 SQ. MTS.







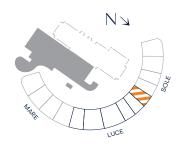
INTERIOR	2,622 SQ. FT.	243.59 SQ. MTS.
EXTERIOR	748 SQ. FT.	69.49 SQ. MTS.
TOTAL	3.370 SQ. FT.	313.08 SQ. MTS.







INTERIOR	2,622 SQ. FT.	243.59 SQ. MTS.
EXTERIOR	748 SQ. FT.	69.49 SQ. MTS.
TOTAL	3.370 SQ. FT.	313.08 SQ. MTS.

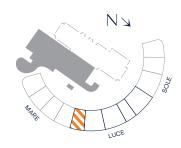






4.5 BATHROOMS 3 BEDROOMS + DEN

INTERIOR	3,371 SQ. FT.	313.18 SQ. MTS.
EXTERIOR	927 SQ. FT.	86.12 SQ. MTS.
TOTAL	4,298 SQ. FT.	399.30 SQ. MTS.









LEVEL 1

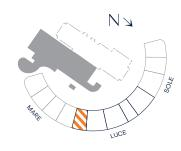


ROOFTOP **TERRACE**

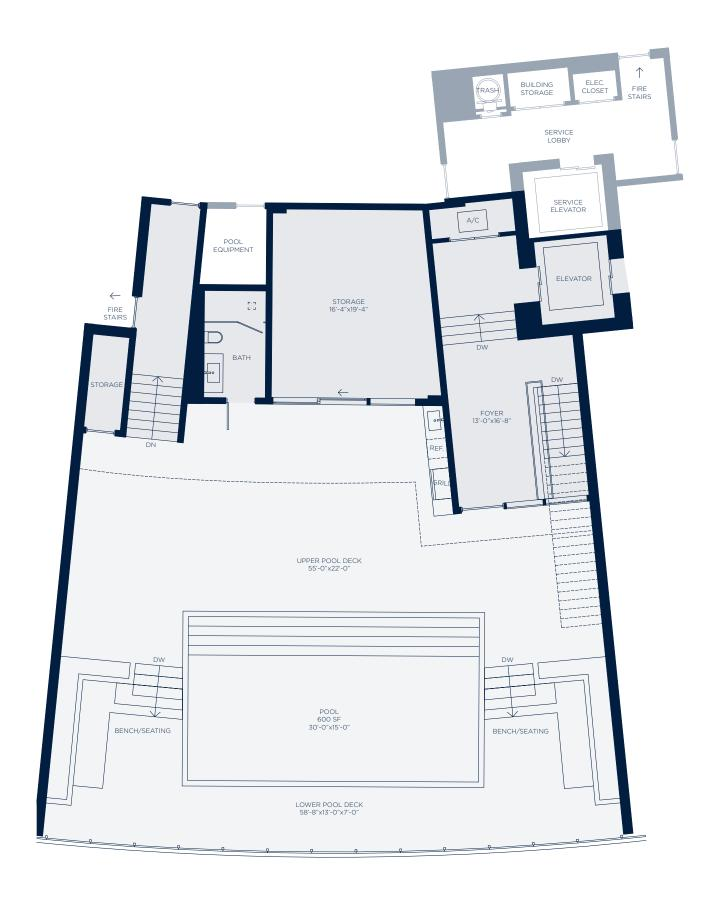
LUCF PH 1

3 BEDROOMS + DEN | 4.5 BATHROOMS

INTERIOR	845 SQ. FT.	78.50 SQ. MTS.
EXTERIOR	2,634 SQ. FT.	244.71 SQ. MTS.
TOTAL	3,479 SQ. FT.	323.21 SQ. MTS.







ROOFTOP TERRACE



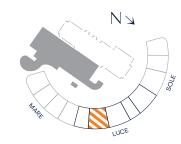
LEVEL 1

4 BEDROOMS + DEN | 5.5 BATHROOMS

INTERIOR 5,244 SQ. FT. 487.18 SQ. MTS.

EXTERIOR 1,413 SQ. FT. 131.27 SQ. MTS.

TOTAL 6,657 SQ. FT. 618.46 SQ. MTS.

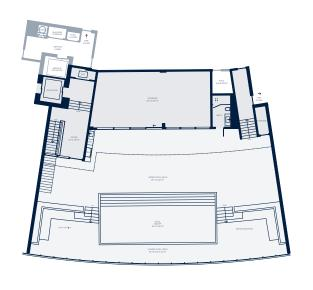








LEVEL 1

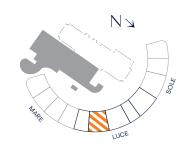


ROOFTOP TERRACE

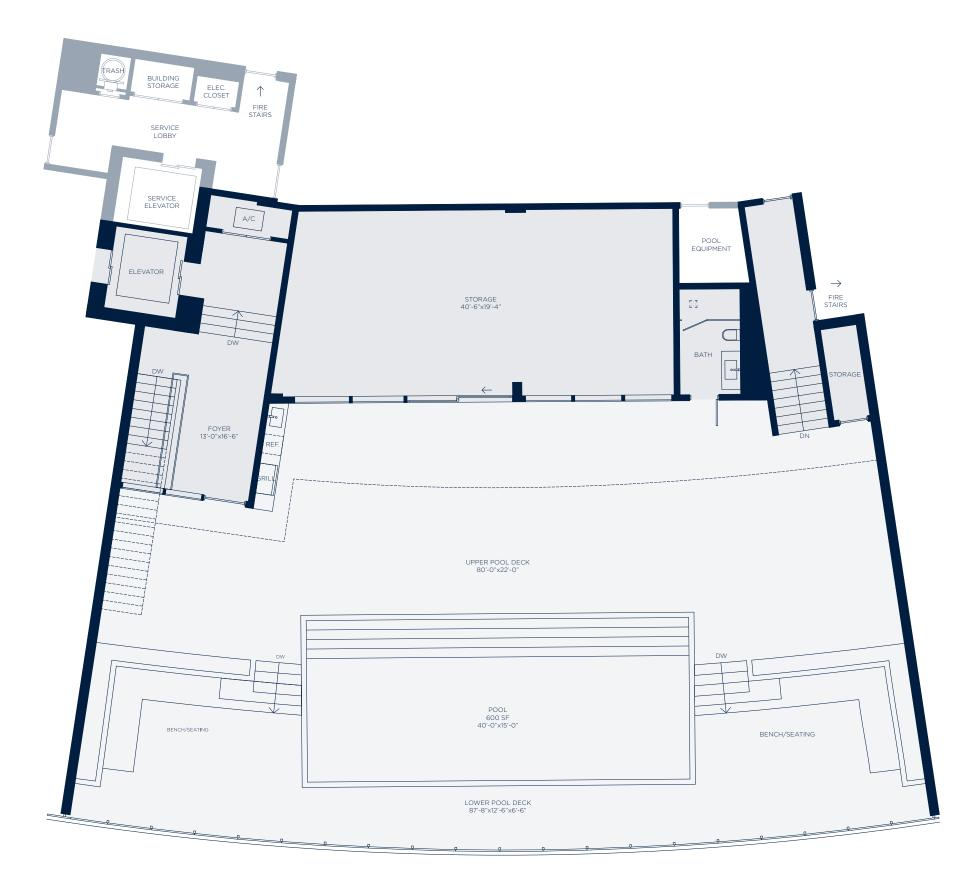
LUCF PH 2

4 BEDROOMS + DEN | 5.5 BATHROOMS

INTERIOR	1,353 SQ. FT.	125.70 SQ. MTS.
EXTERIOR	3,957 SQ. FT.	367.62 SQ. MTS.
TOTAL	5,310 SQ. FT.	493.31 SQ. MTS.







ROOFTOP TERRACE



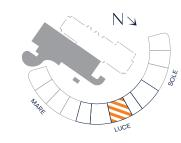
LEVEL 1

TOTAL

5.5 BATHROOMS 4 BEDROOMS + DEN FIRST LEVEL 5,244 SQ. FT. 487.18 SQ. MTS. INTERIOR SECOND LEVEL 150.41 SQ. MTS. 1,619 SQ. FT. 6,863 SQ. FT. TOTAL 637.59 SQ. MTS. 1,413 SQ. FT. FIRST LEVEL 131.27 SQ. MTS. TERRACE SECOND LEVEL 3,713 SQ. FT. 344.95 SQ. MTS.

5,126 SQ. FT.

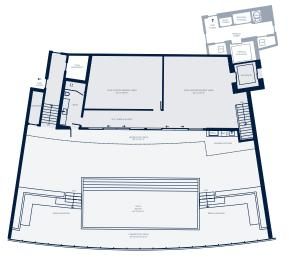
476.22 SQ. MTS.







LEVEL 1

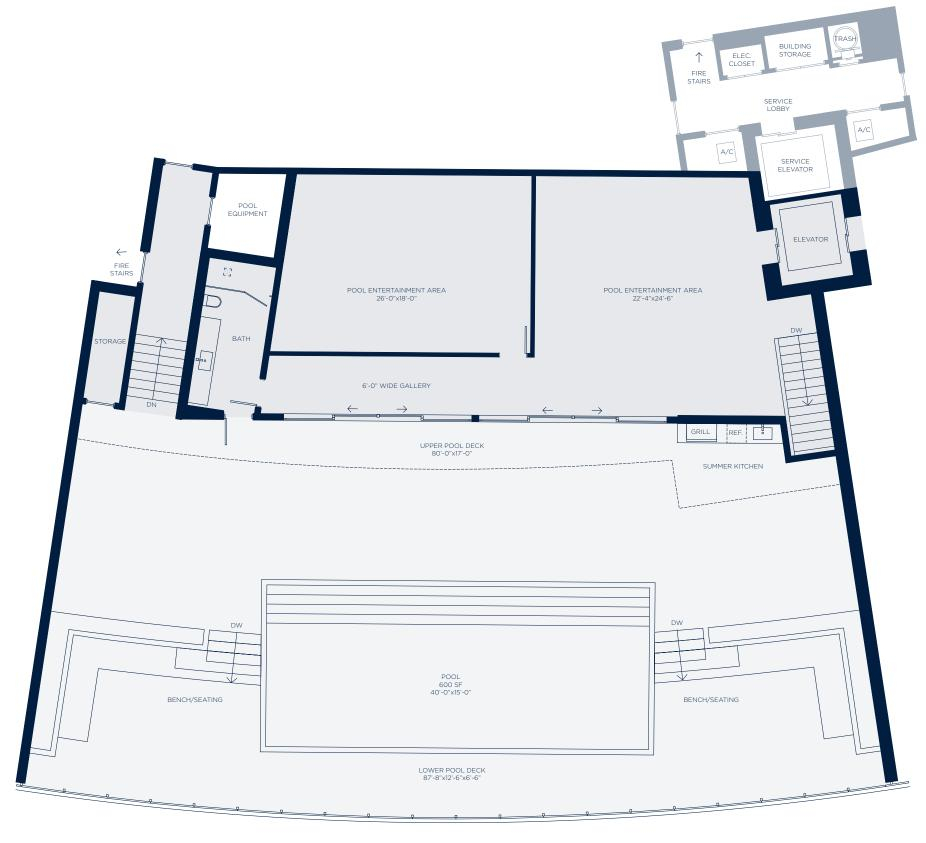


ROOFTOP TERRACE

5.5 BATHROOMS 4 BEDROOMS + DEN FIRST LEVEL 5,244 SQ. FT. 487.18 SQ. MTS. INTERIOR SECOND LEVEL 150.41 SQ. MTS. 1,619 SQ. FT. TOTAL 6,863 SQ. FT. 637.59 SQ. MTS. 1,413 SQ. FT. FIRST LEVEL 131.27 SQ. MTS. TERRACE SECOND LEVEL 3,713 SQ. FT. 344.95 SQ. MTS. TOTAL 5,126 SQ. FT. 476.22 SQ. MTS.







ROOFTOP TERRACE

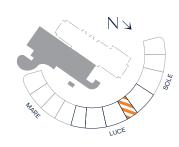


LEVEL 1

LUCF PH 4

3 BEDROOMS | 4.5 BATHROOMS

	•		
INTERIOR	FIRST LEVEL SECOND LEVEL	2,725 SQ. FT. 834 SQ. FT.	253.16 SQ. MTS. 77.48 SQ. MTS.
TOTAL		3,559 SQ. FT.	330.64 SQ. MTS.
TERRACE	FIRST LEVEL SECOND LEVEL	753 SQ. FT. 2,036 SQ. FT.	69.96 SQ. MTS. 189.15 SQ. MTS.
TOTAL		2.789 SQ. FT.	259.11 SQ. MTS.







LEVEL 1

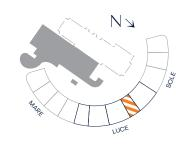


ROOFTOP TERRACE

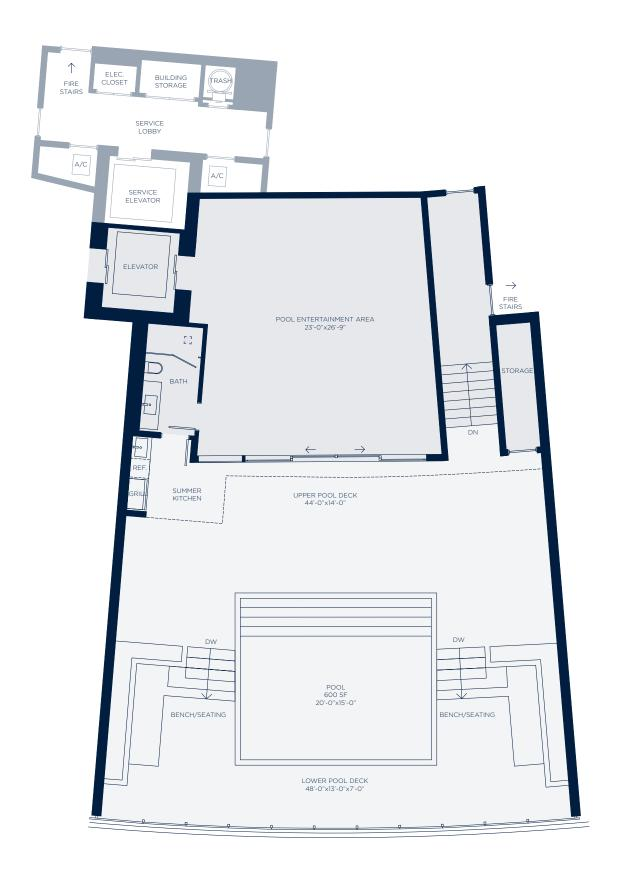
3 BEDROOMS

| 4.5 BATHROOMS

INTERIOR	FIRST LEVEL SECOND LEVEL	2,725 SQ. FT. 834 SQ. FT.	253.16 SQ. MTS. 77.48 SQ. MTS.
TOTAL		3,559 SQ. FT.	330.64 SQ. MTS.
TERRACE	FIRST LEVEL SECOND LEVEL	753 SQ. FT. 2,036 SQ. FT.	69.96 SQ. MTS. 189.15 SQ. MTS.
TOTAL		2.789 SQ. FT.	259.11 SQ. MTS.







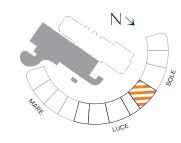
ROOFTOP TERRACE



LEVEL 1

4 BEDROOMS | 5.5 BATHROOMS

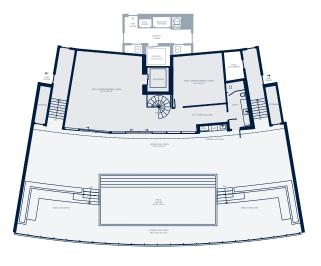
INTERIOR	FIRST LEVEL SECOND LEVEL	5,450 SQ. FT. 1,577 SQ. FT.	506.32 SQ. MTS. 146.51 SQ. MTS.
TOTAL		7,027 SQ. FT.	652.83 SQ. MTS.
TERRACE	FIRST LEVEL SECOND LEVEL	1,505 SQ. FT. 4,160 SQ. FT.	139.82 SQ. MTS. 386.48 SQ. MTS.
TOTAL		5,665 SQ. FT.	526.30 SQ. MTS.







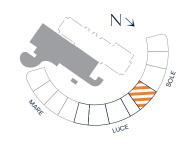
LEVEL 1



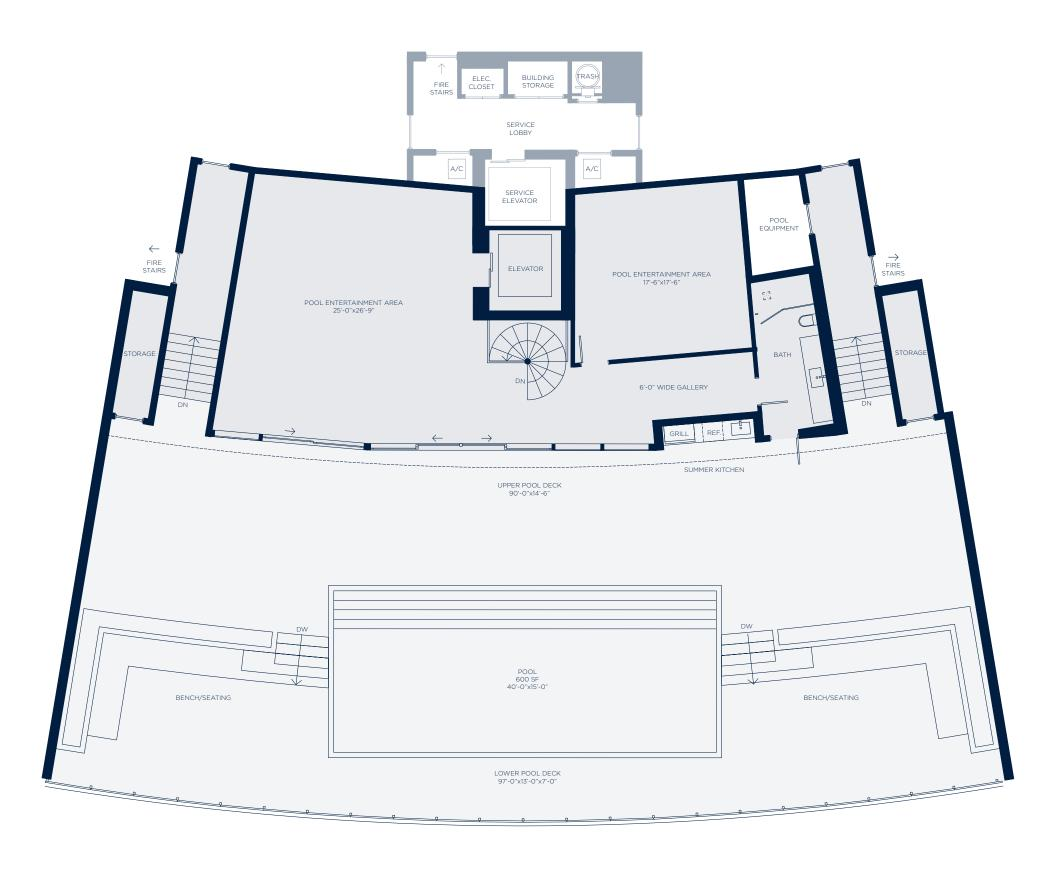
ROOFTOP TERRACE

4 BEDROOMS | 5.5 BATHROOMS

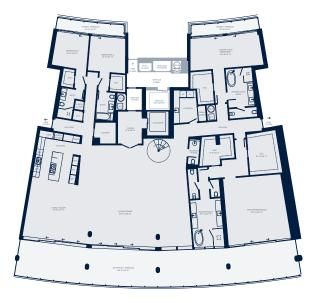
	•		
INTERIOR	FIRST LEVEL SECOND LEVEL	5,450 SQ. FT. 1,577 SQ. FT.	506.32 SQ. MTS. 146.51 SQ. MTS.
TOTAL		7,027 SQ. FT.	652.83 SQ. MTS.
TERRACE	FIRST LEVEL SECOND LEVEL	1,505 SQ. FT. 4,160 SQ. FT.	139.82 SQ. MTS. 386.48 SQ. MTS.
TOTAL		5,665 SQ. FT.	526.30 SQ. MTS.





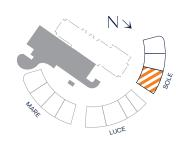


ROOFTOP TERRACE



LEVEL 1

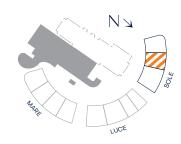
INTERIOR	3,876 SQ. FT.	360.09 SQ. MTS.
EXTERIOR	1,926 SQ. FT.	178.93 SQ. MTS.
TOTAL	5.802 SQ. FT.	539.02 SQ. MTS.







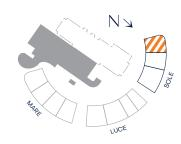
INTERIOR	3,834 SQ. FT.	356.19 SQ. MTS.
EXTERIOR	1,541 SQ. FT.	143.16 SQ. MTS.
TOTAL	5,375 SQ. FT.	499.35 SQ. MTS.







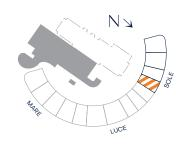
INTERIOR	4,019 SQ. FT.	373.38 SQ. MTS.
EXTERIOR	1,615 SQ. FT.	150.04 SQ. MTS.
TOTAL	5,634 SQ. FT.	523.42 SQ. MTS.







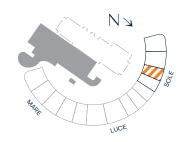
INTERIOR	2,433 SQ. FT.	226.03 SQ. MTS.
EXTERIOR	740 SQ. FT.	68.75 SQ. MTS.
TOTAL	3,173 SQ. FT.	294.78 SQ. MTS.







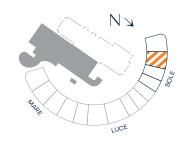
INTERIOR	2,433 SQ. FT.	226.03 SQ. MTS.
EXTERIOR	740 SQ. FT.	68.75 SQ. MTS.
TOTAL	3,173 SQ. FT.	294.78 SQ. MTS.







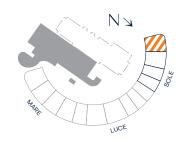
INTERIOR	3,834 SQ. FT.	356.19 SQ. MTS.
EXTERIOR	1,134 SQ. FT.	105.35 SQ. MTS.
TOTAL	4,968 SQ. FT.	461.54 SQ. MTS.







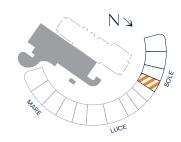
INTERIOR	4,019 SQ. FT.	373.38 SQ. MTS.
EXTERIOR	1,181 SQ. FT.	109.72 SQ. MTS.
TOTAL	5,200 SQ. FT.	483.10 SQ. MTS.







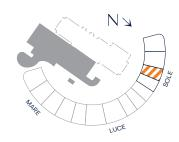
INTERIOR	2,503 SQ. FT.	232.54 SQ. MTS.
EXTERIOR	743 SQ. FT.	69.03 SQ. MTS.
TOTAL	3.246 SQ. FT.	301.56 SQ. MTS.







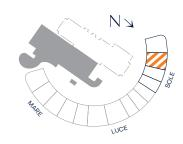
INTERIOR	2,503 SQ. FT.	232.54 SQ. MTS.
EXTERIOR	743 SQ. FT.	69.03 SQ. MTS.
TOTAL	3.246 SQ. FT.	301.56 SQ. MTS.








INTERIOR	3,940 SQ. FT.	366.04 SQ. MTS.
EXTERIOR	1,139 SQ. FT.	105.82 SQ. MTS.
TOTAL	5,079 SQ. FT.	471.85 SQ. MTS.








INTERIOR	4,130 SQ. FT.	383.69 SQ. MTS.
EXTERIOR	1,186 SQ. FT.	110.18 SQ. MTS.
TOTAL	5,316 SQ. FT.	493.87 SQ. MTS.








INTERIOR	2,622 SQ. FT.	243.59 SQ. MTS.
EXTERIOR	748 SQ. FT.	69.49 SQ. MTS.
TOTAL	3.370 SQ. FT.	313.08 SQ. MTS.







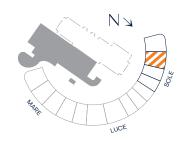
INTERIOR	2,622 SQ. FT.	243.59 SQ. MTS.
EXTERIOR	748 SQ. FT.	69.49 SQ. MTS.
TOTAL	3.370 SQ. FT.	313.08 SQ. MTS.








INTERIOR	4,117 SQ. FT.	382.48 SQ. MTS.
EXTERIOR	1,147 SQ. FT.	106.56 SQ. MTS.
TOTAL	5,264 SQ. FT.	489.04 SQ. MTS.







INTERIOR	4,318 SQ. FT.	401.16 SQ. MTS.
EXTERIOR	1,195 SQ. FT.	111.02 SQ. MTS.
TOTAL	5.513 SQ. FT.	512.17 SQ. MTS.

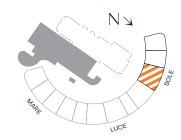






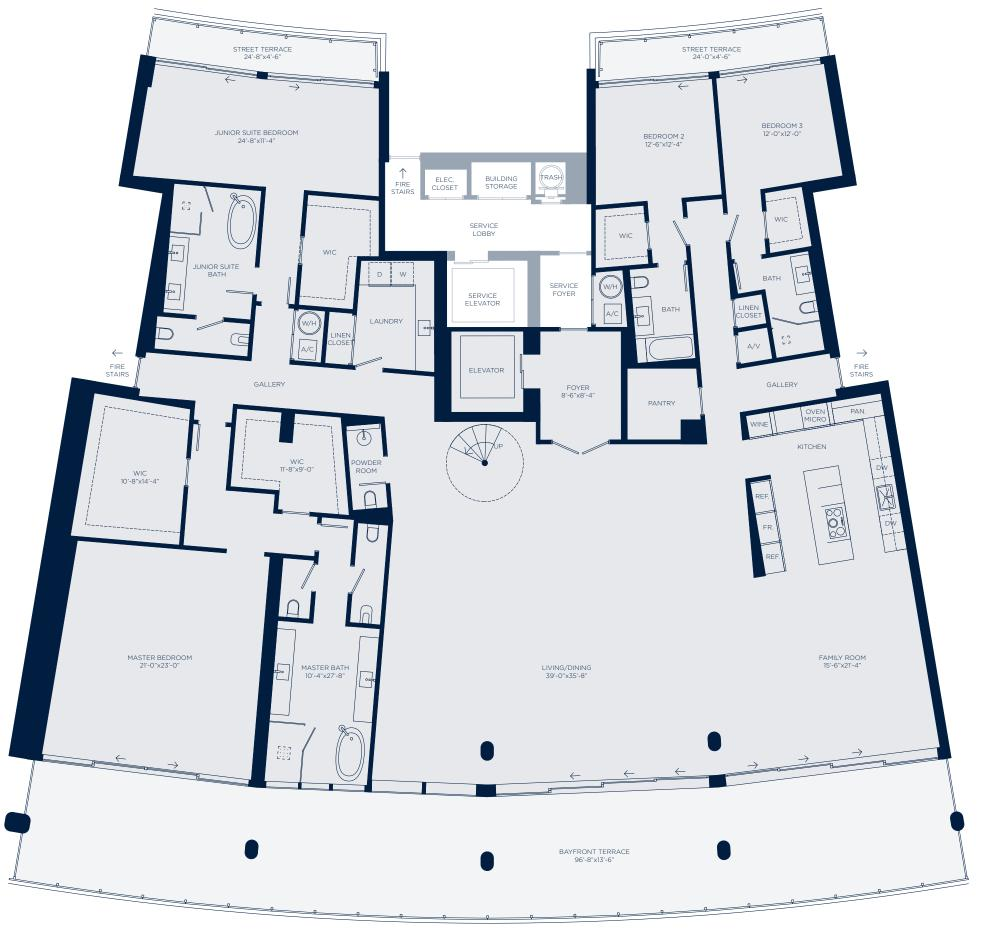
4 BEDROOMS | 5.5 BATHROOMS

INTERIOR	5,450 SQ. FT.	506.32 SQ. MTS.
EXTERIOR	1,506 SQ. FT.	139.91 SQ. MTS.
TOTAL	6.956 SQ. FT.	646.23 SQ. MTS.









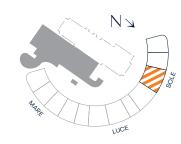
LEVEL 1



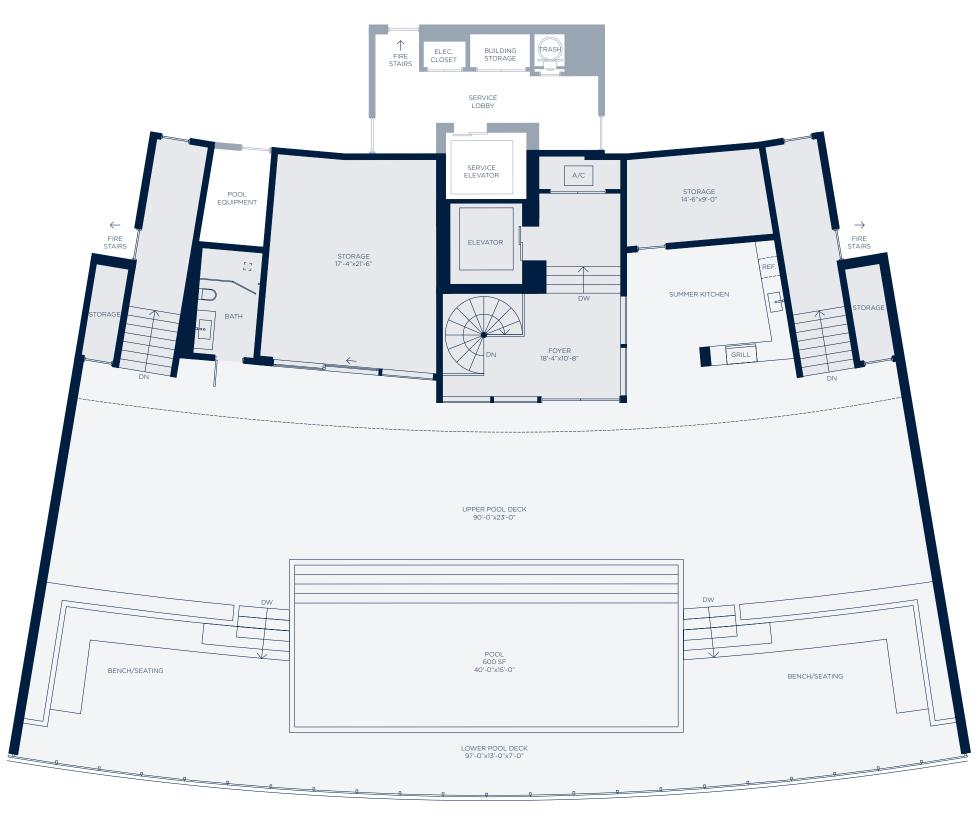
ROOFTOP TERRACE

4 BEDROOMS | 5.5 BATHROOMS

INTERIOR	1,043 SQ. FT.	96.90 SQ. MTS.
EXTERIOR	4,651 SQ. FT.	432.09 SQ. MTS.
TOTAL	5,694 SQ. FT.	528.99 SQ. MTS.







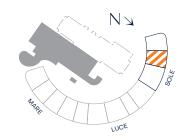
ROOFTOP TERRACE



LEVEL 1

4 BEDROOMS | 5.5 BATHROOMS

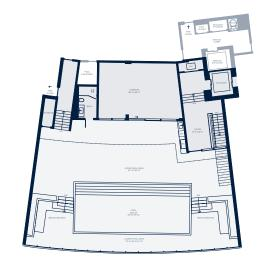
INTERIOR	4,272 SQ. FT.	396.88 SQ. MTS.
EXTERIOR	1,154 SQ. FT.	107.21 SQ. MTS.
TOTAL	5,426 SQ. FT.	504.09 SQ. MTS.







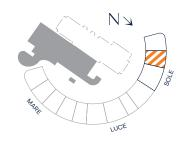
LEVEL 1



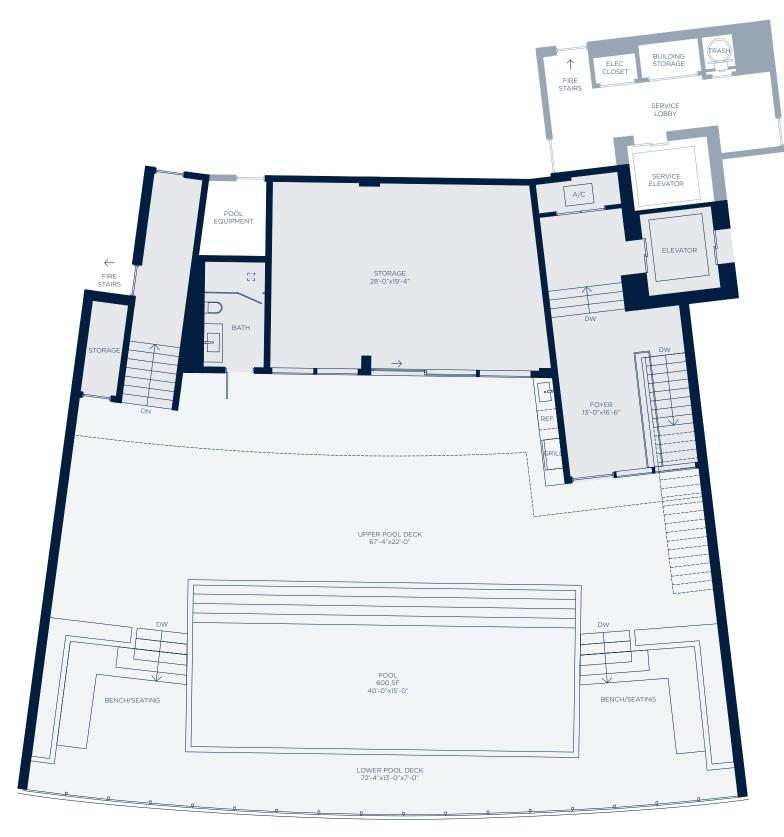
ROOFTOP TERRACE

4 BEDROOMS | 5.5 BATHROOMS

INTERIOR	1,088 SQ. FT.	101.08 SQ. MTS.
EXTERIOR	3,261 SQ. FT.	302.96 SQ. MTS.
TOTAL	4.349 SQ. FT.	404.04 SQ. MTS.







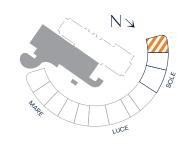
ROOFTOP TERRACE



LEVEL 1

4 BEDROOMS | 5.5 BATHROOMS

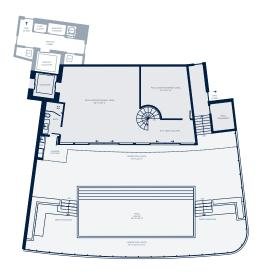
	•		
INTERIOR	FIRST LEVEL SECOND LEVEL	4,482 SQ. FT. 1,403 SQ. FT.	416.39 SQ. MTS. 130.34 SQ. MTS.
TOTAL		5,885 SQ. FT.	546.73 SQ. MTS.
TERRACE	FIRST LEVEL SECOND LEVEL	1,202 SQ. FT. 3,163 SQ. FT.	111.67 SQ. MTS. 293.85 SQ. MTS.
TOTAL		4.365 SQ. FT.	405.52 SQ. MTS.







LEVEL 1



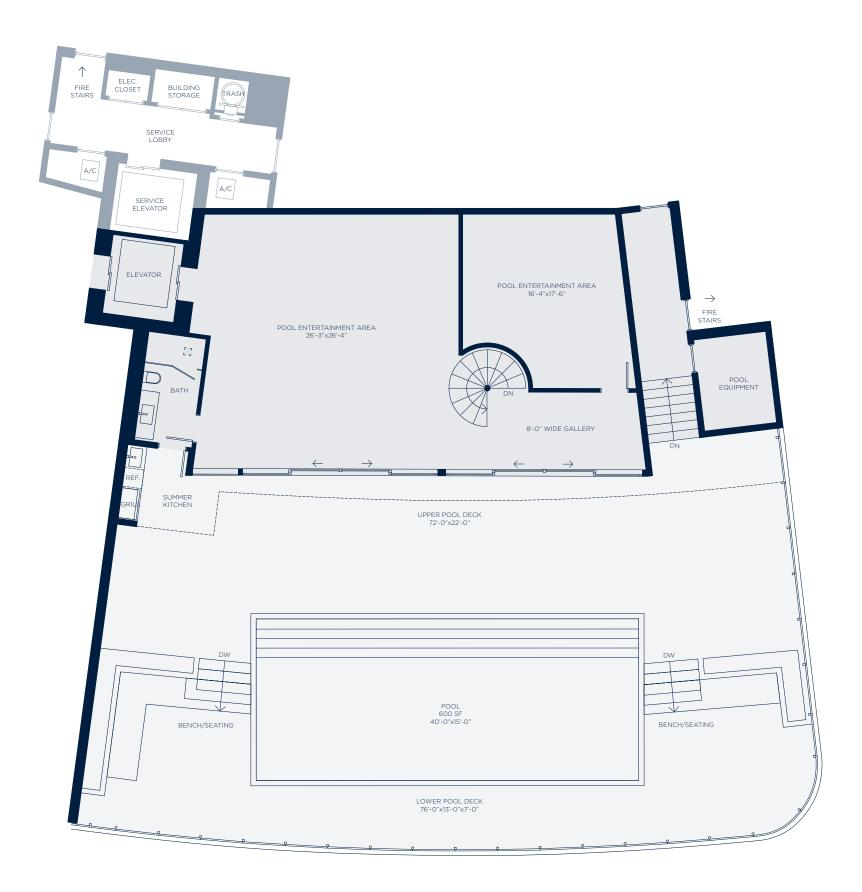
ROOFTOP TERRACE

4 BEDROOMS | 5.5 BATHROOMS

	•		
INTERIOR	FIRST LEVEL SECOND LEVEL	4,482 SQ. FT. 1,403 SQ. FT.	416.39 SQ. MTS. 130.34 SQ. MTS.
TOTAL		5,885 SQ. FT.	546.73 SQ. MTS.
TERRACE	FIRST LEVEL SECOND LEVEL	1,202 SQ. FT. 3,163 SQ. FT.	111.67 SQ. MTS. 293.85 SQ. MTS.
TOTAL		4,365 SQ. FT.	405.52 SQ. MTS.







ROOFTOP TERRACE



LEVEL 1